Voicing decision based on phonemes classification and spectral moments for whisper-to-speech conversion

Luc Ardaillon, Nathalie Henrich Bernardoni, Olivier Perrotin

Univ. Grenoble Alpes, CNRS, Grenoble INP, GIPSA-lab, F-38000 Grenoble, France

[luc.ardaillon, nathalie.henrich, olivier.perrotin]@gipsa-lab.fr

Abstract

Cordectomized or laryngectomized patients recover the ability to speak thanks to devices able to produce a naturalsounding voice source in real time. However, constant voicing can impair the naturalness and intelligibility of reconstructed speech. Voicing decision, consisting in identifying whether an uttered phone should be voiced or not, is investigated here as an automatic process in the context of whisperto-speech (W2S) conversion systems. Whereas state-of-the-art approaches apply DNN techniques on high-dimensional acoustic features, we seek here a low-resource alternative approach for a perceptually-meaningful mapping between acoustic features and voicing decision, suitable for real-time applications. Our method first classifies whisper signal frames into phoneme classes based on their spectral centroid and spread, and then discriminates voiced phonemes from their unvoiced counterpart based on class-dependent spectral centroid thresholds. We compared our method to a simpler approach using a single centroid threshold on several databases of annotated whispers in both single-speaker and multi-speaker training setups. While both approaches reach voicing accuracy higher than 91%, the proposed method allows to avoid some systematic voicing decision errors, which may allow users to learn to adapt their speech in real-time to compensate for remaining voicing errors.

Index Terms: Whisper-To-Speech conversion, spectral moments, voiced/unvoiced decision, phonemes classification

1. Introduction

Voice disorders inducing a loss of voicing (e.g. following a cordectomy or laryngectomy) severely hamper the patient's communicative abilities due to the loss of vocal source information such as pitch contour and voicing decision [1]. The latter is essential for intelligibility since speech normally alternates between phonated vowels and phonated or unphonated consonants. Loss of voicing information introduces ambiguities among consonants that all become unphonated, as in whisper [2]. One of the main challenges of voice-source rehabilitation systems is to accurately predict and introduce the missing vocal source information. For this purpose, noninvasive solutions like electrolarynx [3, 4] generate an artificial voiced signal that emulates a glottal source from which the user can articulate voiced speech. Such system imposes a constant voicing while articulating, which may thus limit naturalness and intelligibility of unvoiced segments. Solutions to activate voicing manually based on finger or arm movements were proposed [5, 6], yet not suitable to control rapid alternation between voiced and unvoiced segments that occur in normal speech. Therefore, automatic signal-based approaches to voicing decision have been broadly adopted in recent systems, many of which tackling whisper-to-speech (W2S) conversion tasks [7, 8, 9, 10, 11, 12, 13]. Since the ability to whisper does

not require functional vocal folds, W2S is a valid paradigm for voice-source reconstruction. All these recent methods use extensive deep neural networks (DNN) for voicing decision, tested in offline configurations. Apart from the current challenge of embedding complex neural networks on real-time processors, we believe that, given the proximity of voiced and unvoiced consonants with a similar place of articulation when they are whispered [2], the voicing decision may asymptotically improve but hardly be perfect. Alternatively, [14, 15] demonstrated the ability of speakers to adapt their own speech production when their auditory feedbacks are altered by a real-time voice modification system. Therefore, providing that the mapping between acoustic features and voicing decision in W2S systems is perceptually meaningful, we hypothesise that the speaker can learn this mapping and adapt his/her acoustic features to compensate for the remaining voiced decision errors. For instance, hyper-articulation has been discussed as a way to better discriminate voiced consonants from their unvoiced counterparts [16]. In this line, direct inference of a voicing decision from the spectral centre of gravity (or centroid) of whisper showed promising results [17], but the use of one single decision threshold for all phonemes resulted in the systematic misclassification of some phonemes. It has been proposed to first classify signal frames into phoneme classes using predefined rules based on temporal or frequency-band energy variation [18, 19], but their voicing decisions based on manuallyset and speaker-dependant thresholds lack robustness and call for more generalising machine-learning approaches. To avoid falling back in the need to acquire large quantity of annotated data as DNN often require, that is rare for whispered speech and usually not well-suited for real-time applications, it is important to target small-size machine-learning algorithms while paying particular care in designing the training corpus.

Therefore, we propose a novel whispered-phoneme voicing classifier based on a 2-step procedure that: 1) classifies signal frames into naturally voiced phonemes and three types of fricatives. A simple KNN method is investigated and several training corpora varying in size, content and annotation are tested. 2) subdivides each fricative class into voiced and unvoiced using a simple centroid threshold. Voicing decision results will be discussed regarding the potential of error compensation with input adaptation offered by the system, but the real-time implementation and human control evaluation is out of scope of this paper. In the following, the proposed approach is presented in section 2. Section 3 describes the data and conditions used in our evaluations. Section 4 presents the results of this study.

2. Proposed approach

2.1. Choice of descriptors

Most recent machine learning-based studies that are trained on parallel corpus of normal and whispered speech predict voicing decision from Mel-Frequency Cepstral Coefficients, a high-dimensional representation of the whisper spectral envelope [7, 20, 21, 10, 11, 22]. Although they reach low voicing decision errors rates (6.8% and 5% for [7, 11] respectively), the input features are computed over relatively long audio segments which is not well suited for real-time. Their high dimensionality along with the non-linear mapping introduced by the neural network make the process difficult to understand for a user to be able to anticipate and compensate for the remaining voicing decision errors. For this sake, it is preferable to use only few identified salient features to perform classification. Energy ratios between different frequency bands can be used to classify phonemes [18, 19], but their relevance may vary depending on the place of articulation of the fricative (and thus on co-articulation). Computing spectral moments seems a more promising approach in globally considering the spectrum as a statistical distribution [23]. The two first moments, centroid and spread (or standard deviation), were found to be of particular interest for discriminating the three different types of French fricatives [23]. We thus investigate the use of these moments in W2S voicing decision, expanding our previous use of centroid [17]. The spectral centroid and spread are defined respectively by equations 1 and 2 [24].

$$\mu_1 = \frac{\sum_k S_k f_k}{\sum_k S_k} \tag{1}$$

$$\mu_2 = \sqrt{\frac{\sum_k S_k (f_k - \mu_1)^2}{\sum_k S_k}}$$
(2)

k is the index of the spectral bin, S_k is the magnitude spectrum value of the signal frame at bin k, and f_k is the frequency in H_z corresponding to bin k. A sliding Hanning window of 23ms with a hop size of 6ms (appropriate values for real-time processing) was chosen. Only the phonemic steady parts were considered, since co-articulation can be managed by an interpolation between voicing decisions. Therefore, following a phonetic segmentation of the audio signal (more details in section 3.2), only the 50% central frames of each phoneme were kept for all analyses and classifications.

2.2. Phonemes of interest

This study focuses on French phonemes. Among those, plosives are a particular category that can be segmented into occlusion and release parts. In normal speech, the main difference between voiced plosives and their unvoiced counterpart resides in the occlusion part that may either carry voicing or remain silent. However in whispered speech, plosives are always voiceless and thus can hardly be detected in real-time, i.e. in a causal setup. For this reason, they will not be considered in this study. The phoneme /R/ will not be considered neither since its voicing status may vary in French. Based on these considerations, we will focus on the following phonemes of the French language: vowels, semi-vowels, fricatives, and phonemes /l/, /m/, and /n/. Among the considered phonemes, only fricatives /f/, /s/, and /S/ (using the SAMPA phonetic notation [25]) are unvoiced. However, in whispered speech, voiced and voiceless fricatives share similar characteristics, which make them very difficult to discriminate, both in terms of perception and signal processing [2, 16, 23]. Three types of fricatives with different places of articulation can be identified in French: dental fricatives /z/ and /s/, palato-alveolar ones /Z/ and /S/, and labio-dental ones /v/ and /f/.

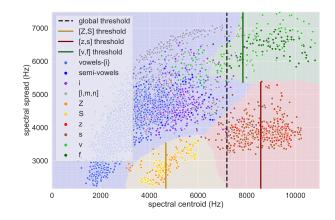


Figure 1: Example of phonemes centroid and spread distributions for a text read by a male speaker. Background colours show the frontiers of the 4 phonetic classes determined by KNN. Coloured lines show the centroid thresholds used to determine voicing inside each fricative class. The black dotted line shows the optimal centroid threshold used for the baseline method.

Fig. 1 plots the distribution of signal frames from the different phonemes in a 2D map defined by spectral centroid and spread for a French male speaker reading a phoneticallybalanced text. It shows that centroid alone is not sufficient to discriminate dental fricatives from labio-dental ones, and palato-alveolar fricatives from some vowels like */i/*. However, using the spectral centroid and spread together allows to better discriminate the different types of fricatives from each other and from other voiced phonemes. Preliminary analysis confirmed that this behaviour is consistent across speakers, which will be further evaluated in section 4.

2.3. Phonemes Classification

A k-nearest neighbours algorithm (KNN) is chosen to label a signal frame as one of the four pre-defined classes $\{[/Z/JS/]$; [/z/,/s/]; [/v/,/f/]; [vowels,semi-vowels,/l/,/m/,/n/]}. In the following, the last class is called *all_voiced*. Particular advantages of the KNN algorithm is that it does not require to make assumptions about data distribution, and can be used with a small training set of annotated signal frames. Based on this training set, a new unknown signal frame will then be assigned the most represented class among its K nearest neighbours in the training data. Note that for KNN classification, centroid and spread values are normalised in the range [0,1] based on the minimum and maximum values of the training set, so that both dimensions have an equal weight when computing the Euclidean distance between data points to find the nearest neighbours. The background colours in figure 1 show how each point of the [centroid x spread] space would be classified using the displayed distribution as the training set.

2.4. Intra-class centroid-based voicing decision

Based on the previously-established classification, each phoneme class can then be treated independently. For signal frames labelled as *all_voiced*, voicing is always applied. For the others, we use a dedicated centroid threshold as criteria for each fricative class, computed as the mean centroid value of the class distribution. If the centroid is above the threshold, the frame will be labelled as unvoiced, and if it is below, it will be

Table 1: Phonemic coverage of each of the training corpora. Vstands for vowels and semi-vowels.

	[/v/, /f/]	[/z/, /s/]	[/S/, /Z/]	[V,/l/,/m/,/n/]	Total
"ph"	[1,1]	[1,1]	[1,1]	[13,0,0,0]	19
<i>"V1CV1"</i>	[13,13]	[13,13]	[13,13]	[156,0,0,0]	234
"V1CV2"	[6,6]	[6,6]	[6,6]	[72,0,0,0]	108
"text"	[8,3]	[1,10]	[4,1]	[95,19,7,2]	150

labelled as voiced. The thresholds computed from the distribution of Fig. 1 for each class are displayed as coloured lines.

3. Corpus and testing conditions

Due to the lack of existing publicly-available French database of annotated whispered speech, we recorded and annotated a new dataset to evaluate the proposed approach.

3.1. Test data

For assessing the intelligibility of pathological voices, [23] conceived a text in French that covers many phonetic, phonological and linguistic criteria, among which: a full phonetic coverage with a phonetic balance similar to that of French language; multiple apparition of the cardinal vowels /a/, /i/, and /u/; appearance of the unvoiced fricative /s/ followed by each cardinal vowel; rapid occurrence of multiple unvoiced fricatives. This text can be found in [23, p.114], along with the full list of covered criteria. We assume that evaluating the performance of our method on this text should give a good overview of what may be expected in real usage condition, and thus used this text as test data in all of the following evaluations. The five first sentences of the text were removed from the test data, since they are used as one of the training conditions, as detailed below.

3.2. Training conditions

The creation of the training data raises three questions: 1) the size of the database and phoneme coverage; 2) the need to train the system specifically for each user based on individual recordings, or if a single generic system trained on a multi-speaker database would be sufficient for any new unseen user; 3) the quality of training data annotation (automatic vs. manual). All three considerations are trade-offs between classification accuracy, and recording/annotation time. In particular, if it were demonstrated that the proposed method performances would benefit from using personalised training data and manual annotation, then a calibration procedure requiring some recordings from the new speaker followed by data annotation should be performed for each new user. This would not be desirable in terms of workload for both user and experimenter. Therefore we evaluated here the influence of the phonemic content ; single-speaker vs. multi-speaker training ; and automatic vs. manual annotation, on classification accuracy.

3.2.1. Phonemic content

Four training datasets were created as described below and whose phonemic contents are summarised in Table 1:

- "*ph*": Steady phonemes, covering each vowel and fricative, sustained for about 2s (19 items).
- "*VICVI*": Sequences of 3 phonemes, where V1 covers all vowels, and C covers all fricatives (78 items).
- "VICV2": Sequences of 3 phonemes, where V1 and V2 is a pair of different cardinal vowels (/a/, /i/ and /u/) and C is a

fricative (36 items).

"text": The first 5 sentences of the text mentioned in section 3.1, which have been conceived such that they already cover many phonetic criteria, including a good phonetic balance and full phonetic coverage (63 words).

All the test and training data were recorded by 10 different speakers (5 female and 5 male). Recordings were done in an anechoic chamber using a high-quality *DPA4088* headset microphone along with a *Komplete audio 6* audio interface, with a sampling rate of 44.1kHz and a bit depth of 32 bits.

3.2.2. Speaker and annotation

In order to evaluate the need for an individual system calibration, we compared a single-speaker setup where only recordings of the subject being evaluated are used as a train set, to a multispeaker set-up where the model is trained on recordings from all speakers except the one being evaluated.

We used the Montreal Forced Aligner [26] for data annotation, with the "french_prosodylab" model available for French language to perform an automatic phonetic segmentation of the recordings. All annotations of the test set were manually corrected using Praat [27] to ensure a robust ground truth to be used for evaluation. To assess how potential errors of the automatic annotation may affect classification accuracy, single-speaker setups were tested both with and without manual annotation. Since a multi-speaker training is done once and for all, we assume that manual annotation is worth doing in this case. To sum up, the three speaker and annotation conditions called *training type* in the following are: "*ind_auto*" for single-speaker automatic annotation; "*ind_man*" for single-speaker manual annotation; "*generic*" for multi-speaker manual annotation.

3.3. Methods

We compared the KNN-based method to a baseline in all the conditions described above. Based on preliminary tests with KNN, we set the value of K to 51 for all setups and datasets, which gave in average the best results for classification accuracy. A similar approach to that from [17] was used as a baseline, with a single global threshold on the raw spectral centroid of a signal frame to determine voicing. For this method, we set the threshold as the one that maximises the global voicing decision accuracy on the whole training set, as illustrated in Fig. 1.

Overall, the evaluation was performed on 2 methods \times 4 training sets \times 3 training types. In the following, voicing accuracy is calculated as the ratio of correct voicing decisions computed on each individual test speaker for each method, training set and training type. Results are reported for the 10 test subjects, and multiple comparisons between conditions are performed with a logistic regression.

4. Results

4.1. Comparison of training conditions

Fig. 2 shows the global voicing accuracy obtained on the whole test set, grouped by training set and training type, methods combined. Significance between conditions are indicated by stars on the Figure. Except for the "ph" condition for which individual training is better, the obtained results show that there is little benefice (< 0.2% improvement) in using a user-specific calibration procedure, compared to a generic calibration from several unseen speakers, which greatly simplifies the usage of the

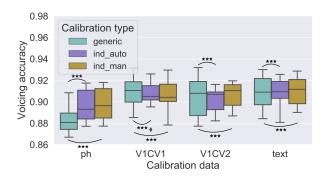


Figure 2: Voicing decision accuracy from all speakers and methods for the different training conditions. (*** show significant differences with p < 0.001)

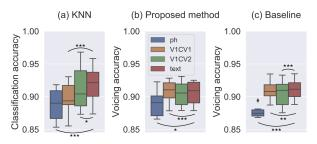


Figure 3: Results of classification and voicing accuracy for the different calibration data in the "generic" training condition. (a) Classification accuracy of KNN. (b) Voicing accuracy of our method. (c) Voicing accuracy of baseline method. (* and **** denote significant differences with p < 0.05 and p < 0.01.)

proposed methods. One reason may be that the "generic" condition uses 9 times more training data than each of the singlespeaker conditions. For the following analysis, we will thus only focus on the "generic" condition.

Figure 3 shows both the classification accuracy given by the KNN algorithm (fig. 3.a) and the voicing accuracy obtained with our complete method (KNN+thresholds) (fig. 3.b) and with the baseline (fig. 3.c) for the 4 training sets and the "generic" condition. Significant differences between the "text" and the 3 other conditions are displayed on the figure. Classification results show that the more co-articulation in the training set, the better the results. Regarding voicing, "VICVI", "VICV2" and "text" display similar scores (< 0.5% difference). Nevertheless, given that "text" has best phoneme classification scores, is shorter in size than "VICVI" (Table 1), and is more natural for subjects to record, we consider this training set to be the most appropriate for both tasks and methods. Overall, we demonstrated here that a KNN model trained on a short dataset of 63 words uttered by 9 speakers has a whispered phoneme classification accuracy of over 92%. Then, both KNN and baseline method perform a voicing decision of above 91% accuracy, which is not far from the results reported with DNN methods (5% of errors for [11]) given the size of our training set and the simplicity of the models.

4.2. Comparison of methods

Although both KNN and baseline perform similarly in terms of overall voicing accuracy, some more in-depth analysis shows interesting differences for specific phonemes. Figure 4 (a) shows the confusion matrix of the phonemes classification obtained

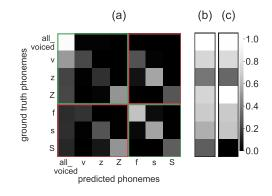


Figure 4: For "generic" condition with "text" data: (a) Confusion matrix of phonemes classification and (b) Voicing accuracy of the proposed method. (c) Voicing accuracy of the baseline.

with our approach trained in the "generic" condition on "text" data. Such representation helps to better understand how classification errors impact voicing decision accuracy, since only misclassified phonemes contained in the red areas imply voicing decision errors. For instance, the classification of /v/ in the all_voiced group does not lead to a voicing decision error. However intra-class decision errors (e.g. /S/ labelled as /Z/) do lead to a wrong voicing decision. Figures 4 (b) and (c) compare the voicing decision error on each phoneme for the proposed and baseline methods, respectively. While both methods present similar results for /v/, /f/, /z/ and /s/, the most striking difference is on the phonemes /S/ and /Z/. They are given an accuracy of 0 and 1 by the baseline, respectively, while errors are more evenly distributed with our method. Fig. 1 illustrates well this result: the position of the baseline threshold classifies all the phoneme class [/S/,/Z/] as voiced. In a real-time speaker adaptation paradigm, this set up would not allow the speaker to increase the /S/ centre of gravity above the threshold. Inversely, the class-specific threshold allows much more flexibility to adjust the fricative centre of gravity to enforce the voicing decision when necessary.

5. Conclusion

A new method for automatic voicing decision in W2S conversion was proposed. It first classifies signal frames into three types of fricatives or voiced phonemes based on spectral centroid and spread values. It then further discriminates voiced from unvoiced fricatives based on intra-class centroid thresholds. We first showed that individual system calibration can be avoided by training the algorithm on a pre-annotated multispeaker database of read text. Second, both proposed method and baseline displayed a voicing accuracy higher than 91% when trained on 9 unseen speakers uttering a phoneticallybalanced 63-word text. Third, compared to the baseline, our method allows to reduce systematic voicing errors for some phonemes, opening the path to a more suitable control space for voicing decision. We believe that speakers can learn to adapt to the class-dependant spectral centroid of fricatives in a realtime setting and compensate for the system voicing errors. This hypothesis will be investigated in future work.

6. Acknowledgement

This work has supported by Agence Nationale de la Recherche (ANR-19-CE28-0018). The authors wish to thank Silvain Gerber for his help with the statistical analysis of the results.

7. References

- [1] M. A. Morris, S. K. Meier, J. M. Griffin, M. E. Branda, and S. M. Phelan, "Prevalence and etiologies of adult communication disabilities in the united states: Results from the 2012 national health interview survey," *Disability and Health Journal*, vol. 9, no. 1, pp. 140–144, 2016.
- [2] V. C. Tartter, "What's in a whisper?" The Journal of the Acoustical Society of America, vol. 86, no. 5, pp. 1678–1683, 1989.
- [3] "Provox TruTone Emote electrolarynx system," https://www.atosmedical.co.uk/product/provox-trutone-emote/, accessed: 2022-03-26.
- [4] "Ultra Voice electrolarynx system," https://ultravoice.com/electrolarynx-speech-device-works/, accessed: 2022-03-26.
- [5] Y. Kikuchi and H. Kasuya, "Development and evaluation of pitch adjustable electrolarynx," *Proc. of Speech Prosody 2004*, pp. 761– 764, 2004.
- [6] K. Matsui, K. Kimura, Y. Nakatoh, and Y. O. Kato, "Development of electrolarynx with hands-free prosody control," 8th ISCA Workshop on Speech Synthesis (SSW), vol. 121, pp. 273–277, 2013.
- [7] V. A. Tran, G. Bailly, H. Lœvenbruck, and T. Toda, "Improvement to a nam-captured whisper-to-speech system," *Speech Communication*, vol. 52, pp. 314–326, 2010.
- [8] J. Li, I. V. McLoughlin, L.-R. Dai, and Z.-h. Ling, "Whisperto-speech conversion using restricted boltzmann machine arrays," *Electronics Letters*, vol. 50, no. 24, pp. 1781–1782, 2014.
- [9] I. V. McLoughlin, J. Li, Y. Song, and H. R. R. Sharifzadeh, "Speech reconstruction using a deep partially supervised neural network," in *Healthcare Technology Letters*, vol. 4, no. 4, 2017, pp. 129–133.
- [10] G. N. Meenakshi and P. K. Ghosh, "A robust voiced/unvoiced phoneme classification from whispered speech using the 'color' of whispered phonemes and deep neural network," in *Proceedings of Interspeech*, Stockholm, Sweden, August 21-24 2017, pp. 503–507.
- [11] —, "Whispered speech to neutral speech conversion using bidirectional lstms," in *Proceedings of Interspeech*, Hyderabad, India, September 2-6 2018, pp. 491–495.
- [12] S. Pascual, A. Bonafonte, J. Serrà, and J. A. González López, "Whispered-to-voiced alaryngeal speech conversion with generative adversarial networks," in *Proceedings of IberSPEECH*, Barcelona, Spain, November 21-23 2018, pp. 117–121.
- [13] M. Parmar, S. Doshi, N. J. Shah, M. Patel, and H. A. Patil, "Effectiveness of cross-domain architectures for whisper-to-normal speech conversion," A Coruna, Spain, Sept 2-6 2019.
- [14] S. Cai, S. S. Ghosh, F. H. Guenther, and J. S. Perkell, "Adaptive auditory feedback control of the production of formant trajectories in the mandarin triphthong /iau/ and its pattern of generalization," *The Journal of the Acoustical Society of America*, vol. 128, no. 4, pp. 2033–2048, 2010.
- [15] J. A. Tourville, S. Cai, and F. Guenther, "Exploring auditorymotor interactions in normal and disordered speech," in *Proceedings of Meetings on Acoustics*, vol. 19, no. 1. Montreal, Canada: ASA, June 2-7 2013, pp. 1–8.
- [16] G. N. Meenakshi and P. K. Ghosh, "A discriminative analysis within and across voiced and unvoiced consonants in neutral and whispered speech in multiple indian languages," Dresden, Germany, September 6-10 2015, pp. 781–785.
- [17] O. Perrotin and I. V. McLoughlin, "Glottal flow synthesis for whisper-to-speech conversion," *IEEE/ACM Transactions on Audio, Speech, and Language Processing*, vol. 28, pp. 889–900, 2020.
- [18] H. R. Sharifzadeh, I. V. McLoughlin, and F. Ahmadi, "Reconstruction of normal sounding speech for laryngectomy patients through a modified celp codec," *IEEE Transactions on Biomedical Engineering*, vol. 57, pp. 2448–2458, 2010.

- [19] A. Ferreira, "Implantation of voicing on whispered speech using frequency-domain parametric modelling of source and filter information," 2016 International Symposium on Signal, Image, Video and Communications, ISIVC 2016, pp. 159–166, 2017.
- [20] T. Toda, M. Nakagiri, and K. Shikano, "Statistical voice conversion techniques for body-conducted unvoiced speech enhancement," *IEEE Trans. Audio, Speech, Lang. Proc.*, vol. 20, no. 9, pp. 2505–2517, 2012.
- [21] M. Janke, M. Wand, T. Heistermann, and T. Schultz, "Fundamental frequency generation for whisper-to-audible speech conversion," in *IEEE International Conference on Acoustics, Speech,* and Signal Processing (ICASSP), Florence, Italy, May 4-9 2014, pp. 2579–2583.
- [22] A. De and N. Do, "Artificial voicing of whispered speech," 2015.
- [23] T. Pommée, "Les mesures d'intelligibilité : État de l'art, considérations pratiques pour l'applicabilité clinique et explorations acoustiques," Ph.D. dissertation, Université Toulouse III Paul Sabatier, 2021. [Online]. Available: http://www.afcp-parole.org/les-mesures-dintelligibilite-etat-delart-considerations-pratiques-pour-lapplicabilite-clinique-etexplorations-acoustiques/
- [24] "Matlab Audio Toolbox reference," https://fr.mathworks.com/help/audio/ug/spectraldescriptors.html, accessed: 2022-03-26.
- [25] "SAMPA phonetic notation," https://www.phon.ucl.ac.uk/home/sampa/, accessed: 2022-03-26.
- [26] M. McAuliffe, M. Socolof, S. Mihuc, M. Wagner, and M. Sonderegger, "Montreal forced aligner: Trainable text-speech alignment using kaldi." in *Proceedings of Interspeech*, Stockolm, Sweden, August 21-24 2017, pp. 498–502.
- [27] "Praat software," https://www.fon.hum.uva.nl/praat/, accessed: 2022-03-26.